# Educator Preparation Institutional Report Card for Performance on Required Content Knowledge and Pedagogy Tests

and

Responses to the First-Year Teacher Survey created by the Alabama Association of Colleges for Teacher Education

for

Samford University

Administerd by the Alabama State Department of Education

September 2018

# **Report and Survey Information**

#### **Educator Preparation Institutional Report Card**

Performance on Required Content Knowledge and Pedagogy Tests

To earn an Alabama educator certificate, based on completion of a traditional approach, an applicant must complete an approved program with a prescribed grade point average (GPA) and meet assessment requirements. Current assessment requirements include a written test of pedagogical knowledge (Principles of Learning and Teaching) and a Praxis content test specific to the teaching field or subject for which certification is sought. No exceptions are made with regard to these requirements.

Responses to the First-Year Teacher Survey created by the

Alabama Association of Colleges for Teacher Education

Alabama Association of Colleges for Teacher Education members developed a survey to be administered electronically to first-year teachers who, during the 2016-2017 school year, completed an Alabama State Board of Education-approved undergraduate (Class B) or alternative master's degree (Class A) program leading to their first or initial Professional Educator Certificate. A companion survey was administered electronically to the employers of those first-year teachers. Data provided in this report include a summary of survey categories and the percentage of first-year teachers who strongly agreed, agreed, disagreed, or strongly disagreed that their program prepared them to teach successfully. The data also provide the percentage of employers who rated their first-year teachers as teacher leader, effective teacher, or ineffective teacher.

## Educator Preparation Institutional Report Card Performance on Required Content Knowledge and Pedagogy Samford University - Class B - Principles of Teaching and Learning

Program Approval & Accreditation	Number of Certificates Earned	Nationally Recognized Programs					
Programs Are Approved Yes	116	Collaborative Special Education (K-6) Association for Childhood Education International					
Programs Are Accredited Yes		Early Childhood Education Association for Childhood Education International					

<sup>\* -</sup> Information not reported for less than five test takers

X - Either an inactive program or no program in the specifiec area

x - Either an mactive program of	no program in the specified area		Niversland Danas al Afran	Danasat Danasal After	Nivers Is a september of Africa	Danasat Danasal After	November of December 1	D D 1 Aft-
Subject	Subtest	Number of Test Takers	Number Passed After One Attempt	Percent Passed After One Attempt	Number Passed After Two Attempts	Percent Passed After Two Attempts	Number Passed After Three+ Attempts	Percent Passed Afte Three+ Attempts
Early Childhood Education	Early Childhood Education	38	38	100%	0	0%	0	0%
Elementary Education	Elementary Education	38	38	100%	0	0%	0	0%
English Language Arts	English Language Arts	*	*	*	*	*	*	*
Health/Physical Education	Health/Physical Education	*	*	*	*	*	*	*
Languages Other Than En	Languages Other Than English	*	*	*	*	*	*	*
Mathematics	Mathematics	*	*	*	*	*	*	*
Performing Arts	Performing Arts	*	*	*	*	*	*	*
Sciences	Sciences	X	Χ	Χ	Χ	X	Χ	X
Social Studies	Social Studies	*	*	*	*	*	*	*
Special Education	Special Education	38	38	100%	0	0%	0	0%

# Educator Preparation Institutional Report Card Performance on Required Content Knowledge and Pedagogy Samford University - Class B - IN ED Praxis Content Tests

Program Approval & Accreditation	Number of Certificates Earned	Nationally Recognized Programs
Programs Are Approved Yes	116	Collaborative Special Education (K-6) Association for Childhood Education International
Programs Are Accredited Yes		Early Childhood Education Association for Childhood Education International

<sup>\* -</sup> Information not reported for less than five test takers

X - Either an inactive program or no program in the specifiec area

X - Either all mactive program of	no program in the specified area		Number Passed After	Percent Passed After	Number Passed After	Percent Passed After	Number Passed After	Percent Passed After
Subject	Subtest	Number of Test Takers	One Attempt	One Attempt	Two Attempts	Two Attempts	Three+ Attempts	Three+ Attempts
Early Childhood Education	Early Childhood Education	38	38	100%	0	0%	0	0%
	Teaching of Reading	38	38	100%	0	0%	0	0%
Elementary Education	Multiple Subjects: Reading	38	34	89%	3	8%	1	3%
	Teaching of Reading	38	38	100%	0	0%	0	0%
Health/Physical Education	Health/Physical Education	*	*	*	*	*	*	*
Special Education	Core Knowledge/Application	38	38	100%	0	0%	0	0%
	Early Childhood Education	38	38	100%	0	0%	0	0%
	Multiple Subjects: Reading	38	34	89%	3	8%	1	3%

## Educator Preparation Institutional Report Card Performance on Required Content Knowledge and Pedagogy Samford University - Class B - NOT IN ED Praxis Content Tests

Program Approval & Accreditation	Number of Certificates Earned	Nationally Recognized Programs	
Programs Are Approved Yes	116	Collaborative Special Education (K-6) Association for Childhood Education International	
Programs Are Accredited Yes		Early Childhood Education Association for Childhood Education International	

<sup>\* -</sup> Information not reported for less than five test takers

X - Either an inactive program or no program in the specifiec area

			Number Passed After	Percent Passed After	Number Passed After	Percent Passed After	Number Passed After	Percent Passed After
Subject	Subtest	Number of Test Takers	One Attempt	One Attempt	Two Attempts	Two Attempts	Three+ Attempts	Three+ Attempts
Elementary Education	Multiple Subjects: Mathematics	38	34	89%	4	11%	0	0%
	Multiple Subjects: Science	38	34	89%	3	8%	1	3%
	Multiple Subjects: Social Studies	38	36	95%	1	3%	1	3%
English Language Arts	English Language Arts	*	*	*	*	*	*	*
Languages Other Than En	Languages Other Than English	*	*	*	*	*	*	*
Mathematics	Mathematics	*	*	*	*	*	*	*
Performing Arts	Performing Arts	*	*	*	*	*	*	*
Sciences	Sciences	X	Χ	X	X	X	X	X
Social Studies	Social Studies	*	*	*	*	*	*	*
Special Education	Multiple Subjects: Mathematics	38	34	89%	4	11%	0	0%
	Multiple Subjects: Science	38	34	89%	3	8%	1	3%
	Multiple Subjects: Social Studies	38	36	95%	1	3%	1	3%

# Educator Preparation Institutional Report Card Performance on Required Content Knowledge and Pedagogy Samford University - Class A - Principles of Teaching and Learning

Program Approval & Accreditation	Number of Certificates Earned	Nationally Recognized Programs
Programs Are Approved Yes	50	Early Childhood Education National Association for the Education of Young Children
Programs Are Accredited Yes		Elementary Education National Association for the Education of Young Children

<sup>\* -</sup> Information not reported for less than five test takers

X - Either an inactive program or no program in the specifiec area

X - Either all illactive program of	no program in the specified area		Number Passed After	Percent Passed After	Number Passed After	Percent Passed After	Number Passed After	Percent Passed After
Subject	Subtest	Number of Test Takers	One Attempt	One Attempt	Two Attempts	Two Attempts	Three+ Attempts	Three+ Attempts
Early Childhood Education	Early Childhood Education	14	14	100%	0	0%	0	0%
Elementary Education	Elementary Education	14	14	100%	0	0%	0	0%
English Language Arts	English Language Arts	*	*	*	*	*	*	*
Health/Physical Education	Health/Physical Education	*	*	*	*	*	*	*
Languages Other Than En	Languages Other Than English	*	*	*	*	*	*	*
Mathematics	Mathematics	6	6	100%	0	0%	0	0%
Performing Arts	Performing Arts	7	7	100%	0	0%	0	0%
Sciences	Sciences	*	*	*	*	*	*	*
Social Studies	Social Studies	*	*	*	*	*	*	*
Special Education	Special Education	X	X	Χ	X	X	X	X

## Educator Preparation Institutional Report Card Performance on Required Content Knowledge and Pedagogy Samford University - Class A - IN ED Praxis Content Tests

Program Approval & Accreditation	Number of Certificates Earned	Nationally Recognized Programs
Programs Are Approved Yes	50	Early Childhood Education National Association for the Education of Young Children
Programs Are Accredited Yes		Elementary Education National Association for the Education of Young Children

<sup>\* -</sup> Information not reported for less than five test takers

X - Either an inactive program or no program in the specifiec area

			Number Passed After	Percent Passed After	Number Passed After	Percent Passed After	Number Passed After	Percent Passed After
Subject	Subtest	Number of Test Takers	One Attempt	One Attempt	Two Attempts	Two Attempts	Three+ Attempts	Three+ Attempts
Early Childhood Education	Early Childhood Education	14	14	100%	0	0%	0	0%
	Teaching of Reading	14	14	100%	0	0%	0	0%
Elementary Education	Multiple Subjects: Reading	14	11	79%	2	14%	1	7%
	Teaching of Reading	14	14	100%	0	0%	0	0%
Health/Physical Education	Health/Physical Education	*	*	*	*	*	*	*
Special Education	Core Knowledge/Application	*	*	*	*	*	*	*
	Early Childhood Education	*	*	*	*	*	*	*
	Multiple Subjects: Reading	*	*	*	*	*	*	*

## Educator Preparation Institutional Report Card Performance on Required Content Knowledge and Pedagogy Samford University - Class A - NOT IN ED Praxis Content Tests

Program Approval & Accreditation	Number of Certificates Earned	Nationally Recognized Programs
Programs Are Approved Yes	50	Early Childhood Education National Association for the Education of Young Children
Programs Are Accredited Yes		Elementary Education National Association for the Education of Young Children

<sup>\* -</sup> Information not reported for less than five test takers

X - Either an inactive program or no program in the specifiec area

			Number Passed After	Percent Passed After	Number Passed After	Percent Passed After	Number Passed After	Percent Passed After
Subject	Subtest	Number of Test Takers	One Attempt	One Attempt	Two Attempts	Two Attempts	Three+ Attempts	Three+ Attempts
Elementary Education	Multiple Subjects: Mathematics	14	13	93%	0	0%	1	7%
	Multiple Subjects: Science	14	13	93%	1	7%	0	0%
	Multiple Subjects: Social Studies	14	13	93%	0	0%	1	7%
English Language Arts	English Language Arts	*	*	*	*	*	*	*
Languages Other Than En.	Languages Other Than English	*	*	*	*	*	*	*
Mathematics	Mathematics	X	Χ	Χ	X	Χ	X	X
Performing Arts	Performing Arts	*	*	*	*	*	*	*
Sciences	Sciences	*	*	*	*	*	*	*
Social Studies	Social Studies	7	7	100%	0	0%	0	0%
Special Education	Multiple Subjects: Mathematics	X	X	Χ	X	Χ	X	X
	Multiple Subjects: Science	X	X	Χ	X	Χ	Χ	X
	Multiple Subjects: Social Studies	X	X	Χ	Χ	X	X	X

Responses to the First-Year Teacher Survey created by the Alabama Association of Colleges for Teacher Education Samford University - Teacher Responses



Strongly Agree

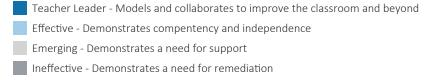
Question Samford University Alabama Statewide 33% 67% 47% 49% ...understanding of how learners grow and develop ...understanding of learners' commonalities and individual differences 48% 53% 48% 43% 10% 43% 7% 45% ...manage the learning environment to engage learners actively 43% 47% ...understand the central concepts, tools of inquiry and structures of the discipline(s) he or she 49% 47% 43% 53% teaches ...create learning experiences that make discipline accessible and meaningful for learners to 47% 52% 53% 44% assure mastery of the content ...connect concepts, perspectives from varied disciplines, and interdisciplinary themes to real 40% 53% 50% 44% world problems and issues ...use, design, or adapt multiple methods of assessment ot documen, monitor, and support 53% 45% 43% 49% learner progress appropriate for learning goals and objectives ...implement assessments in an ethical manner and minimize bias to enable learners to display 33% 67% 46% 50% the full extent of their learning

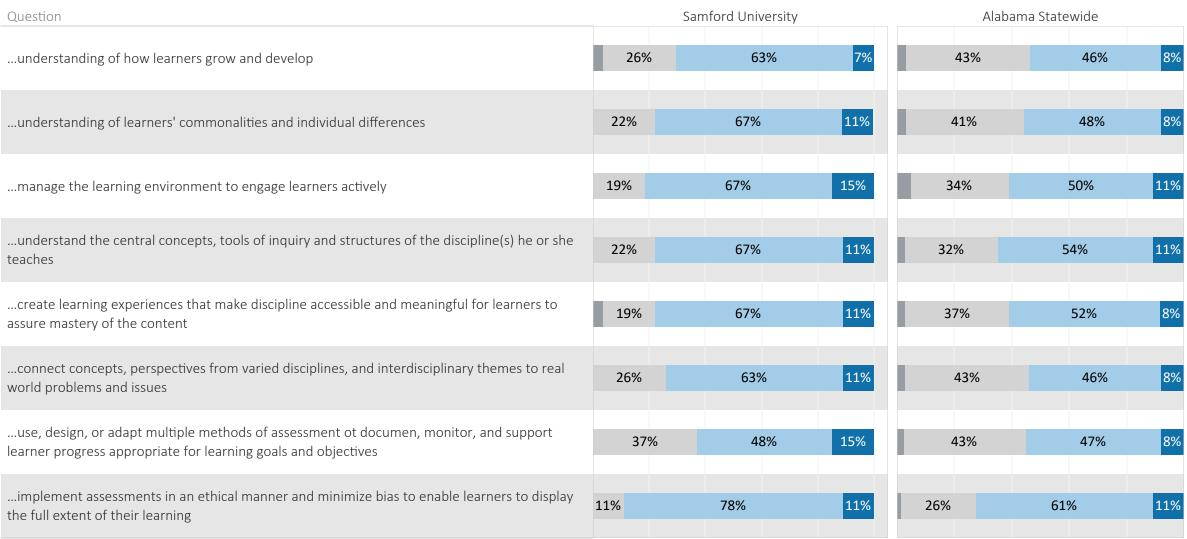
Samford University Alabama Statewide Question ...plan instruction based on information from formative abd summative assessments as well as 49% 37% 63% 48% other sources and systematically adjust plans to meet each student's learning needs ...understand and use a variety of intrsuctional strategies and make learning accessible to all 43% 51% 57% 46% learners ...encourage learners to develop deep understanding of content areas, make connections across 43% 53% 47% 49% content, and applies content knowledge in meaningful ways ...use evidence to continually evaluate the effects of my decisions on others and adapt my 63% 45% 37% 51% professional practices to better meet learners' needs ...practice the profession in an ethical manner 17% 83% 33% 66% ...collaborate with others to build a positive learning climate marked by respect, rigor, and 33% 67% 39% 59% responsibility ...engage learners in critical thinking, creativity, collaboration, and communication to address 43% 48% 49% 50% authentic local and global issues ...use assessment to engage learners in their own growth 46% 40% 57% 49% ...select, create, and sequence learning experiences and performance tasks that support learners 33% 63% 43% 52% in reaching rigorous curriculum goals based on content standards and cross-disciplinary skills ...plan instruction by collaborating with cooleagues, specialists, community resources, families 46% 49% 33% 57% and learners to meet individual learning needs

Question	Samford University		Alabama Statewide		
engage in continuous professional learning to more effectively meet the needs of each learner	23%	77%	45%	52%	
collaborate with learners, families, colleagues, other school professionals, and community members to ensure learner growth.	33%	57%	46%	49%	
seek appropriate leadership roles and opportunities that would alow me to take responsibility for student learning and to advance in the profession	43%	57%	48%	46%	

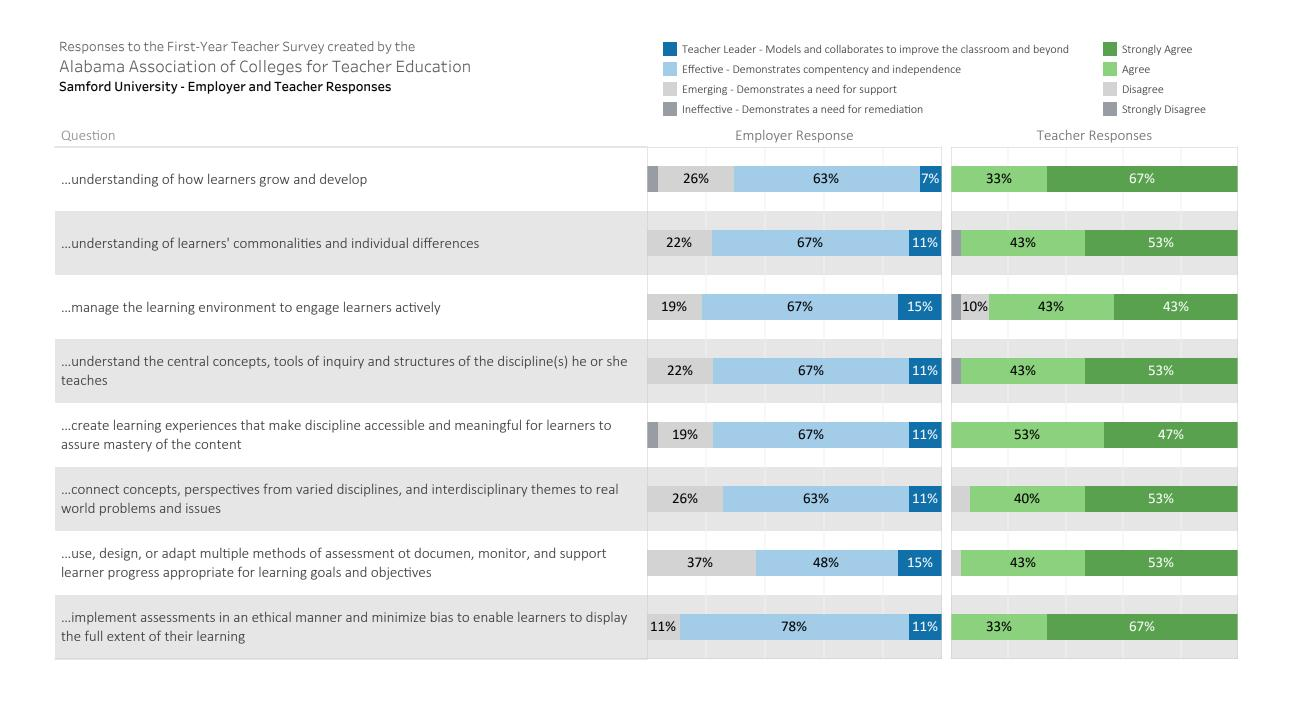
Responses to the First-Year Teacher Survey created by the Alabama Association of Colleges for Teacher Education

Samford University - Employer Responses





Question		Samford University	,	Alabama Statewide			
plan instruction based on information from formative abd summative assessments as well as other sources and systematically adjust plans to meet each student's learning needs	19%	70%	11%	40%	49%	8%	
understand and use a variety of intrsuctional strategies and make learning accessible to all learners	22%	59%	19%	32%	54%	12%	
encourage learners to develop deep understanding of content areas, make connections across content, and applies content knowledge in meaningful ways	19%	67%	15%	40%	49%	8%	
use evidence to continually evaluate the effects of my decisions on others and adapt my professional practices to better meet learners' needs	15%	67%	15%	39%	49%	9%	
practice the profession in an ethical manner		63%	30%	12%	67%	20%	
collaborate with others to build a positive learning climate marked by respect, rigor, and responsibility	11%	67%	19%	30%	54%	13%	
engage learners in critical thinking, creativity, collaboration, and communication to address authentic local and global issues	22%	59%	15%	41%	47%	9%	
use assessment to engage learners in their own growth	37%	52%	11%	38%	51%	9%	
select, create, and sequence learning experiences and performance tasks that support learners in reaching rigorous curriculum goals based on content standards and cross-disciplinary skills	30%	56%	15%	40%	47%	10%	
plan instruction by collaborating with cooleagues, specialists, community resources, families and learners to meet individual learning needs		81%	15%	32%	54%	11%	



Question		Employer Response			Teacher Responses		
engage in continuous professional learning to more effectively meet the needs of each learner	11%	70%	15%	23%	77%		
collaborate with learners, families, colleagues, other school professionals, and community members to ensure learner growth.		70%	22%	33%	57%		
seek appropriate leadership roles and opportunities that would alow me to take responsibility for student learning and to advance in the profession	37%	48%	15%	43%	57%		